







## choose your inspiration

### choose your size

The Onyx Avanti is designed to work with your style and interior décor. Available in three sizes, each fire can be installed in a variety of ways to create a statement focal point in your home.



**110RW**W:1118 x H:443 x D:215mm\*



**150RW** W:1518 x H:443 x D:215mm\*



**190RW**W:1968 x H:443 x D:215mm\*

\* Dimensions given are those overall visible upon installation. For detailed technical information, including overall fire dimensions, see page 10..

# Single, left or right corner, and three-sided options - all from the same fire.



Single-sided



Two-sided corner







Three-sided







#### **Key Features**

- Can be installed as a one, two or three-sided fire
- Multiple flame options with adjustable flame speed
- Range of lighting systems and effects
- True-to-life Split Oak or optional Split Silver Birch glowing fuel-effects
- Flames can be enjoyed with or without the heat
- Remote control via app or handset
- Optional Mood Lighting System
- Visible dimensions upon installation: 1118 x 443 x 215mm (WxHxD)



Optional Split Silver Birch Log-effect





## AVANTI

# 150RW

#### **Key Features**

- Can be installed as a one, two or three-sided fire
- Multiple flame options with adjustable flame speed
- Range of lighting systems and effects
- True-to-life Split Oak or optional Split Silver Birch log fuel-effects
- Flames can be enjoyed with or without the heat
- Remote control via app or handset
- Optional Mood Lighting System
- Visible dimensions upon installation: 1518 x 443 x 215mm (WxHxD)



## AVANTI


# 190RW

#### **Key Features**

- Can be installed as a one, two or three-sided fire
- Multiple flame options with adjustable flame speed
- · Range of lighting systems and effects
- True-to-life Split Oak or optional Split Silver Birch log fuel-effects
- Flames can be enjoyed with or without the heat
- Remote control via app or handset
- Optional Mood Lighting System
- Visible dimensions upon installation: 1968 x 443 x 215mm (WxHxD)



See pages 3, 5 & back cover for additional images



## technical information

#### Avanti electric fires

Product Code	Description	Dimensions visible upon installation (mm) w x h	Heat Output		
228-025	Avanti Electric Fire 110RW	1118 x 443	Up to 2.00kW		
228-031	Avanti Electric Fire 150RW	1518 x 443	Up to 2.00kW		
228-044	Avanti Electric Fire 190RW	1968 x 443	Up to 2.00kW		

#### Optional Split Silver Birch Log Set

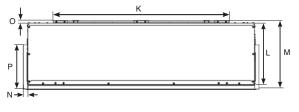
#### Optional Mood Lighting

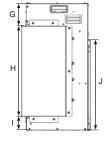
Draduat Cada Description

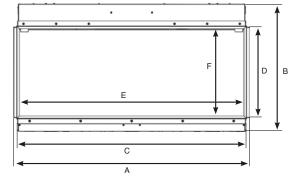
Product Code	Description
000 015	
928-815	Avanti 110RW Silver Birch Log Set
928-822	Avanti 150RW Silver Birch Log Set
928-831	Avanti 190RW Silver Birch Log Set

Froduct Code	Description
923-835	Optional Mood Lighting

## Dimensions All dimensions in mm







		А	В	C	D	E	F	G	Н	I	J	K	L	IVI	N	O	Р
	Avanti 110RW	1154	628	1118	443	1100	425	111	442	66.5	445	862	300	336	22	12	215
	Avanti 150RW	1554	628	1518	443	1500	425	111	442	66.5	445	1284	300	336	22	12	215
	Avanti 190RW	2004	628	1968	443	1950	425	111	442	66.5	445	1764	300	336	22	12	215

### Avanti fire & tv size guide

#### Sizing your Avanti and your TV

Choosing the size of your Avanti electric fire and your TV will come down to both the space you have available and your personal preference. Actual TV sizes vary across manufacturers, and the way your TV is fitted (for example into a cavity recess) will also impact the way it looks in relation to your Avanti fire. Your retailer will often be able to help you size up your Avanti and TV to achieve the perfect look.

#### Suggested Avanti and TV size combinations

Product	TV size*
Avanti 110RW	43" - 55"
Avanti 150RW	50" - 65"
Avanti 190RW	65" - 75"



\*TV sizes refer to the standard diagonal screen dimension that TV manufacturers state when describing the size of their products. If sizing your existing flat screen TV, measure diagonally from the top left of the screen to the bottom right to find the TV's advertised size. We also recommend measuring the width and height of your TV if lining it up with the Avanti below.



## convenient control

Both the innovative app and Eco Remote Control allow you to adjust the Avanti's array of Chromalight® Plus visuals and convenient heating settings.

#### **Main Flame and Flame Palette**

The Avanti's primary and secondary flames can be independently set to eight different colours or the Spectrum Mode, a rolling cycle that gradually transitions through all colours. Speed and brightness can be tailored to create a bespoke visual.

#### **Glowing Embers**

Beneath the logs and ember effects, the Avanti's up-lighting LEDs can be set to eight colours to either match or contrast with the flames. Like the flames, there is also a Spectrum Mode to cycle through each colour as well as adjustable brightness for all settings.

#### **Natural Log Lighting**

Burnt Ember Logs illuminate the Avanti's Oak or Silver Birch log effects, and feature 12 colours and a Spectrum Mode setting with adjustable brightness.

#### **Down-lighting**

Hidden in the top of the Avanti's firebox are discreet down lighting LEDs which bathe the fuel effects in eight different hues to either match or contrast with the Avanti's other settings, adding to the immersion.

#### **Synchronise Visuals**

The Avanti's Sync feature lets you synchronise the Ember bed up-lighting and down-lighting with the Main Flame colour, to easily create a corresponding display.

#### **Quick Start Pre-sets**

Need instant ambience? Select from any of the Avanti's six stunning pre-sets (shown below) ranging from natural to contemporary. You can also save up to three custom combinations with your preferred settings for easy access.

#### **Optional Mood Lighting**

Effortlessly control the Avanti's optional Mood Lighting system using either the remote control or the app. Choose from 13 different colours or the gradually changing Spectrum mode to transition through each colour.

#### **Thermostatic Heating**

Choose your preferred room temperature and the Avanti does the rest for you. Select between 15°C and 25°C and the fire's 2kW heater will adjust its power to reach the desired level as efficiently as possible. Turn off the heat entirely to enjoy the Avanti's visuals during the warmer months.

#### **Adaptive Start Control**

Adaptive Start allows the Avanti to automatically turn on up to 45 minutes in advance of a pre-set time to reach the desired room temperature, ready for when you sit down and relax.

#### **Open Window Detection**

Should ambient room temperatures drop by 4°C within a space of five minutes, like when a window is opened, the Avanti's heater will automatically turn off to save energy. Heating can be easily resumed with the remote control or app.

#### **Timers and Scheduling**

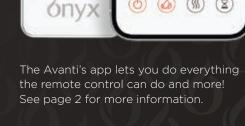
The Avanti also allows you to programme individual day and weekly schedules for both flames and heat, providing warmth or ambience exactly when you want it.

#### **Ecodesign Compliant**

The Avanti's innovative energy saving features make it compliant with stringent Ecodesign energy product standards.







\*\*\*\*\*\*

16°C

MOG

0.0

F 55 F 00

ROOM

16°C

**WOFF** 

AVANTI

Living Room











Regency Fireplace Products Australia Pty Ltd 99 Colemans Road, Dandenong South VIC, Australia, 3175