
HRRIZON



Brilliant Heat. Beautiful to Watch.



Nothing completes your home quite like a Jetmaster fireplace, Australia's market leader in gas fireplaces and wood fireplaces. For over 30 years we have been committed to revolutionising gas fireplaces combining superior heat efficiency and beautiful design.

This is exemplified in the Horizon range that was introduced in 2005. These stunning decorative gas fires symbolise Jetmaster's commitment to offering the best in gas technology. The Horizon Fireplace is now available with a Heat Zone kit. Turning this beautiful decorative fireplace into an effective and powerful heater.

A defining feature of the Horizon range is the floating burner, hidden controls and stylish slimline design. Plus a high gas input which means more flame, more glow and inviting radiant heat. The range comes in a choice of pebbles, logs or coal, with an amazing range of finishes.

Table of Contents

04 Horizon Cantilever

05 Horizon Low Line Inbuilt

06 Horizon Low Line Double Sided

07 Horizon 3 Sided Fire

08 Horizon Freestander 700

10-12 Product Specifications



The Horizon Cantilever features a low profile design, ensuring a stunning presence in your home.



A decorative slimline fire with a floating burner that produces beautiful radiant heat.

Horizon Cantilever

Horizon fires with their power flue option can be installed into an apartment or home where a vertical flue is impossible to install. The Horizon Cantilever features a low profile design, ensuring a stunning presence in your home. It offers the radiant glow and ambient warmth of a real fire. Cantilevered off the wall to create a stunning feature, the Cantilever 700 or 1100 logs, coal or pebble with its hidden gas control technology will make the perfect centrepiece fireplace feature.

Features

- Iron bark log pebble or coal effects
- ▶ Hi flame contemporary burner
- Design can be modified to suit a range of design applications
- Three sizes available 700, 1100 and 1500
- Provides radiant warmth
- ▶ 55mj and 65mj gas input
- Electronic ignition
- Available in NG and LPG

Horizon Low Line Inbuilt

The Horizon Low Line Inbuilt gas fireplace features a floating burner, hidden controls and stylish slimline design. Featuring high gas input which means more flame, more glow and inviting radiant heat. While being a decorative fire it still does produce some radiant heat.

When fitted with the Heat Zone kit the Horizon Fireplace is an effective and powerful heater.

Available with stainless steel, black or painted fascia options and comes in the following sizes - 700, 850, 1100, 1500 and 2000. Select from pebbles, coals or logs. 1100 Horizon Low Line with 100mm Glass Fender

Features

New stunning	clean-faced	design
--------------	-------------	--------

- Contemporary hole-in-the-wall design
- Electronic ignition
- Power flue option for horizontal venting.
- 55mj gas input for 700 and 850
- 65mj input for 1100,1500; 72mj for 2000
- Available in NG and LPG
- 50mm,100mm and 150mm trim sizes
- Custom sizing available
- Heat Zone kit available
- 100mm glass fender available

Horizon Low Line with Heat Zone Kit

Additional air ducts for extra warmth.

With its radiant warmth, the double sided divides two rooms while keeping a refreshing open feel.

Horizon Low Line Double Sided

Enhance the ambiance and warmth of your home with the Horizon Lowline Double Sided open gas fire. Perfect as a stylish room divider with a chimney breast or exposed flue. It features sleek minimalist lines, a floating burner and large viewing area to give your decor an exciting, unique edge.

Primarily a decorative appliance providing radiant warmth, the double sided fire is also a great way to divide two rooms whilst keeping a refreshing open feel. When fitted with the Heat Zone kit the Horizon Fireplace is an effective and powerful heater.

It comes in five sizes - 700, 850, 1100, 1500 and 2000, and pebbles can be alternated with coals.

Features

- Stunning new clean face design option
- ► Electronic ignition
- Attractive feature in your home
- ▶ 55mj gas input for 700 and 850
- ▶ 65mj input for 1100,1500
- 72mj input for 2000
- Power flue option
- Available NG and LPG
- Custom sizing available
- ▶ Heat Zone kit available
- 100mm glass fender available

Horizon Additional Double Sided with Heat Zone Kit Additional air ducts for extra warmth. a stylish beauty with a flame that appears to float.

The 3 sided fireplace is

Horizon 3 Sided Fire

The Horizon 3 Sided fire provides for a stunning centrepiece to your room. With all the controls concealed, the high flame gas pebble or coal fire appears to float on the fireplace base.

The Horizon 3 Sided Fireplace is primarily a decorative fireplace but when fitted with the Heat Zone kit the Horizon Fireplace is an effective and powerful heater.

06



Features

- Realistic looking pebbles or coals
- Radiant heat
- Offers creative design possibilities
- 2 sizes available 1100 & 1500
- Available in NG and LPG
- Powerflue option
- ▶ 65mj of input
- Sealed glass on open end
- Heat Zone kit available
- 100mm glass fender available

Horizon 3 Sided Fire with Heat Zone Kit Additional air ducts for extra warmth.









M Horizon Freestander 700

The Horizon Freestander is an attractive feature for your home. Its design can be modified to suit and there are a wide variety of creative design applications for this product.

The Freestander features a floating burner inside a metal base with exposed flue, and it provides beautiful, radiant warmth, able to heat 30 square metres. Its compact size makes it an ideal space saver, perfect for limited spaces or for rooms with large windows and cathedral ceilings.

Features

- Realistic looking pebbles, coals or logs
- Convection and radiant heat
- Choice of colours
- Decorative stainless steel trims also available
- Offers creative design possibilities



SPECIFICATIONS (Dimensions in millimeters)

Horizon Power Flue Options -Internal or External Fan Options

(See manual or dealer for more detailed power flue runs)

90 DEG BEND

MUFFLER

Horizon Single and Double Sided

Single Sided	Α	B*	С	C1	D	E	F	G	н	J
700 LOW LINE	700	270	365	25	770	1000	178	225	282	720
850 LOW LINE	850	290	405	25	870	1095	225	275	282	870
1100 LOW LINE	1100	290	405	25	870	1345	225	275	282	1120
1500 LOW LINE	1500	290	435	25	1000	1746	250	300	282	1520
2000 LOW LINE	2000	290	435	25	1000	2246	250	300	224	2020
2000 LOVY LINE	2000	270	433	25	1000	2240	230	500	224	2020

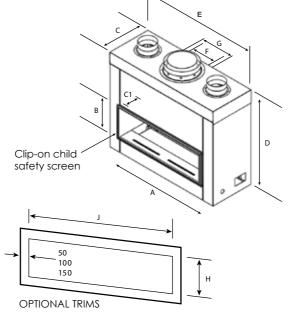
*Opening dimensions

Double Sided	Α	B *	С	C1	D	E	F	G	н	J
700 LOW LINE	700	270	450	25	770	1000	250	300	282	720
850 LOW LINE	850	290	450	25	870	1095	250	300	282	870
1100 LOW LINE	1100	290	450	25	870	1345	250	300	282	1120
1500 LOW LINE	1500	290	435	38	1000	1746	300	350	282	1520
2000 LOW LINE	2000	290	435	38	1000	2246	300	350	224	2020

*Opening dimensions

Features and benefits

- Iron bark logs, pebbles or coal
- New stunning clean-faced design •
- Decorative fire only, yet still produces some good proximate radiant heat
- Clip-on child safety screen •
- Available with stainless steel or black trim options • - sizes 50,100 or 150mm



ON/OFF SWITCH ~ BURNER AND FAN 3 PIN PLUG 240 VOLT 10 AMP + ISOLATING SWITCH

EXTERNAL FAN

SIDE EXIT

										ER BURNE
	А	A1*	В	B1	С	D	D1	E	F	G
CANTILEVER 700	1190	1270	440	478	455	225	275	175	405	336
CANTILEVER 1100	1420	1505	440	478	455	225	275	175	405	336
CANTILEVER 1500	1850	1930	440	480	458	254	304	175	405	336

EXTERNAL FAN CASING

*Including channel

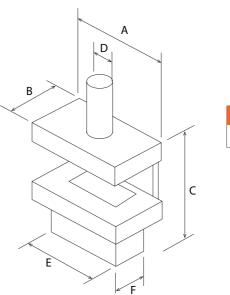
REMOVABLE GAS BURNER PEBBLE/COAL OR LOG

> Measurements for Cantilever Natural draft and Power flue models. Flue sizes for power flues vary - refer to dealer.

GAS INLET CONNECTION

UNDER BURNER

Freestanding





Flue sizes for power flues vary - refer to dealer.



Glass on one side is optional

3 Sided	А	B*	С	D	Е	El	F	G
1100 LOW LINE	1270	480*	870	435	254	304	450	135
1500 LOW LINE	1680	490*	1000	565	304	355	435	60

* Not including 10mm gyprock

	D
	C U U U U U U U U U U U U U
oncennig	

Electronic ignition for easy lighting and convenience

Power flue option for horizontal venting applications

55mj and 61mj/hr for logs and 65mj/hr and 72mj/hr for

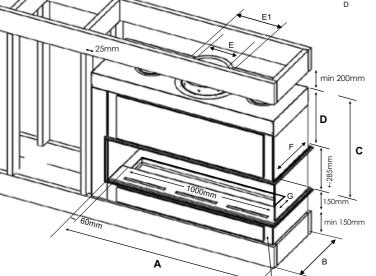
Stainless steel back and side reflectors for all units where

•

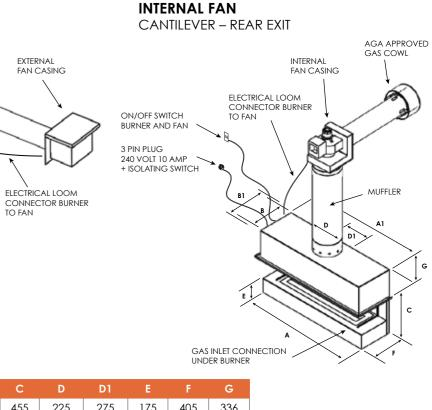
٠

pebbles or coal Available in NG and LPG

applicable



llnde



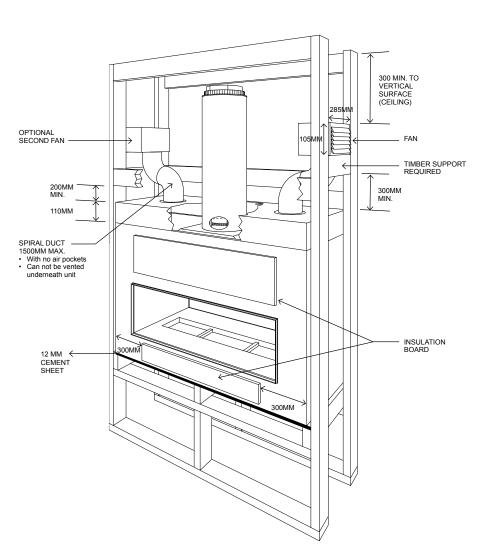
	В	B C		E	F	
;	455	925	220	700	300	

Measurements for Cantilever Natural draft and Power flue models.

The Horizon Heat-zone Conversion Double Sided

*Access panels must be incorporated for servicing of mechanical components

The Heat-Zone kit conveys warm air from the fireplace through air duct(s) to remote locations in the same room or other rooms of the building.







To see the entire Horizon range, visit your nearest Jetmaster showroom or visit **jetmaster.com.au**



Brilliant Heat. Beautiful to Watch.