

Australia's most efficient Slow Combustion fires! Millenium and Step-Top models featuring Automatic Combustion Control



QUADRA-FIRE RANGE - Slow Combustion Wood Fires



2100 Millenium ACC

The 2100 Millenium wood stove features a compact design with high heat output and solid performance. Featuring Automatic Combustion Control (ACC), the 2100 offers the best combination of heat and burn time for each load of wood at the optimum efficiency. The patented four-point combustion technology burns the wood gasses and smoke for a cleaner, more efficient burn than ever before.



3100 Step-Top ACC

The 3100 Step Top wood stove is designed to deliver powerful performance in an attractive step-top design. Features durable construction, a fully welded, brick lined firebox with thick-plate steel and heavy duty hinges. Quadra-Fire's exclusive Automatic Combustion Control (ACC) technology delivers precision airflow management for longer, cleaner and more efficient burns.



5700 Step-Top ACC

The largest freestanding wood stove in the range, the 5700 Step-Top delivers high efficiency and low emissions PLUS a maximum burn time of 21 hours. The durable steel construction, ash removal system and patented four-point combustion technology ensures that the 5700 Step-Top will deliver exceptional heat output for years and years.



3100 Millenium ACC

The 3100 Millenium wood stove is designed to deliver powerful performance. The durable construction features a fully welded, brick lined firebox with thick-plate steel and heavy duty hinges. Combined with Quadra-Fire's exclusive Automatic Combustion Control (ACC) technology, precision airflow management is delivered for longer, cleaner and more efficient burns.



4300 Millenium ACC

The simple design of the 4300 Millenium wood stove allows it to fit comfortably into any room. It combines durable construction with true performance. The Automatic Combustion Control (ACC), offers more controllable heat output, cleaner emissions and higher efficiency. The 4300 Milennium allows you to load, light and burn longer, providing the right heat at the right time.

AUTOMATIC COMBUSTION CONTROL For a perfect fire every time!

Our exclusive Automatic Combustion Control system turns you into a professional fire builder. Whether you are starting a cold stove, or reloading for the long burn, the automatic air control provides all the extra air to start the burning process, and then turns the stove down to your desired rate.

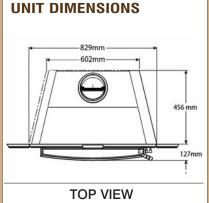


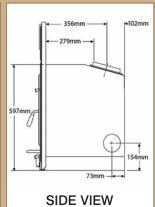
The **VOYAGEUR GRAND** ACC wood insert





	MODEL		WIDTH			HEIGHT		DEPTH	WEIGHT	
			Opening	Unit	Back	Open	ing	Into Fireplace	Unit only	
	VOYAGEUR GR	OYAGEUR GRAND		6	03	597		456	180kgs	
PERFORMANCE										
	Max Burn Time	Fire	ebox Capacity		Emis	Emissions Hea		ting Capacity	Efficiency	
	14hrs	Will fit up to 56cm logs 3			3 1	g/hr 102-260m ²		80%		





Turn up the heat with Advanced Combustion Technology

HOT FAST FIRES!

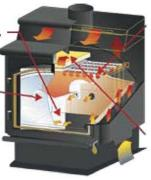
Air feeds directly into the coal bed, the heart of the fire, to provide quick startup and a complete burn.

BEAUTIFUL FLAME BEHIND YOUR GLASS!
Air is drawn in above the glass, creating a curtain

Air is drawn in above the glass, creating a curtain of air that helps keep the large window clean.

Limited Lifetime Warranty

Quadra-Fire offers a Limited Lifetime Warranty of 10 yrs on our wood heating appliances, 3 years on labour.



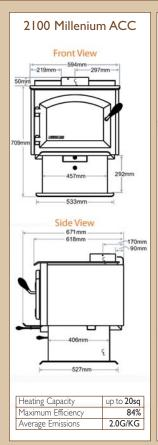
AMAZING CEILING OF FIRE!

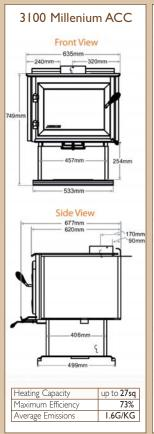
Air is superheated and injected under the baffle, igniting the flamable gases rising from the wood, releasing more heat and reducing emissions.

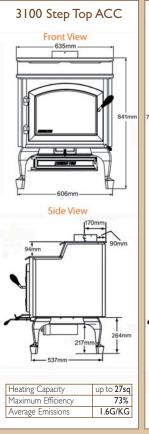
SUPER CLEAN BURN!

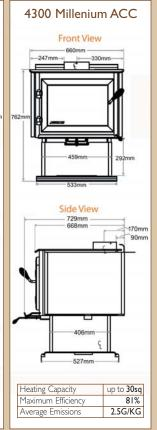
Jets of pre-heated air provide oxygen to the area just above the baffle, igniting almost all remaining impurities from the wood and capturing heat that normally escapes up the chimney.

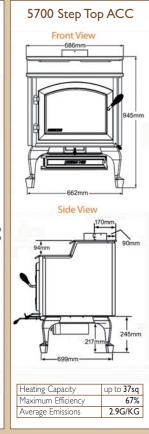
QUADRA-FIRE Freestanding - Specifications











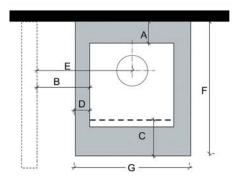
PLEASE NOTE: • All freestanding Quadra-Fire units are available with an optional fan.

- Above dimensions are for reference only. We recommend measuring individual units at installation. Refer to installation manual for detailed specifications on installing this product.
- Quadra-Fire reserves the right to update products periodically.
- The images and descriptions in this brochure are provided to assist in product selection only

UNIT CLEARANCES

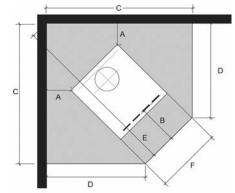
PARALLEL POSITIONING	With Twin Skin Flue Shield Fitted					
TAILBREEF TOOTTONING	2100	3100	3100 Step Top	4300	5700 Step Top	
Min. clearance from firebox to rear wall	150	175	175	200	150	
Min. clearance from firebox to side wall	550	360	360	400	300	
Min. distance from firebox opening to floor protector front	300	300	300	300	450	
Min. distance from firebox to floor protector side	76	150	150	69	150	
Min. distance from flue centre to side wall	847	675	675	730	638	
Min. distance from rear wall to front of floor protector	1034	1130	1130	1133	1350	
Width of floor protector	746	800	800	798	850	
NOTE: HEAT SHIELD REQUIREMENTS FOR HEAT SENSITIVE WALLS		-	•		1	

NOTE: HEAT SHIELD REQUIREMENTS FOR HEAT SENSITIVE WALLS Clearances may be reduced by provision of an appropriately located heat shield refer to AS/ NZS 2198:2001 3.2.3 Table 3.1



CODNED DOCITIONING (450)	With Twin Skin Flue Shield Fitted					
CORNER POSITIONING (45°)	2100	3100	3100 Step Top	4300	5700 Step Top	
A Min. clearance from firebox to corner walls	210	225	225	250	100	
Min. distance from firebox to floor protector front	300	300	300	300	450	
Min. distance from rear wall to floor protector front	1228	1322	1322	1380	1443	
Min. floor protector projection from wall	808	756	756	910	841	
Min. overall floor protector depth	1440	1469	1469	1620	1615	
Min. floor protector front width	594	800	800	660	850	
4 Di		CO.				

Place the firebox on the floor protector to suit the minimum installation clearances
 If installed directly onto a concrete slab, the concrete slab can be considered
 as the floor protector, but must still maintain the specified minimum clearances





PLEASE CONTACT US AT:

444 SWAN ST RICHMOND

PH: (03)9429 5573 FAX: (03)9427 0031 EMAIL: info@jetmastervic.com.au WEB: www.quadrafire.com.au

